#### **Report on Pending LTC Eligibility Crisis**

Weekly reporting on Transaction Audit Numbers ("TANs")
HFS is making a strong effort to addressing issues beyond the current crisis by improving transparency. HFS deserves credit. HFS is posting a report of Transaction Authorization Numbers ("TANs") with current status codes to give a detail level understanding of issues. More transparency is a step in the right direction.

This report includes data through the week of <u>August 30, 2021</u>. There is a one-week lag in data, so this data represents actions through <u>August 27, 2021</u>. An individual TAN may include an application for Medicaid eligibility in addition to the request to approve an LTC admission. The weekly TAN report does not identify which TANs have pending application, but all at least represent a pending LTC admission. The weekly update here will focus only on admissions because of this while any update to the monthly report will include pending applications.



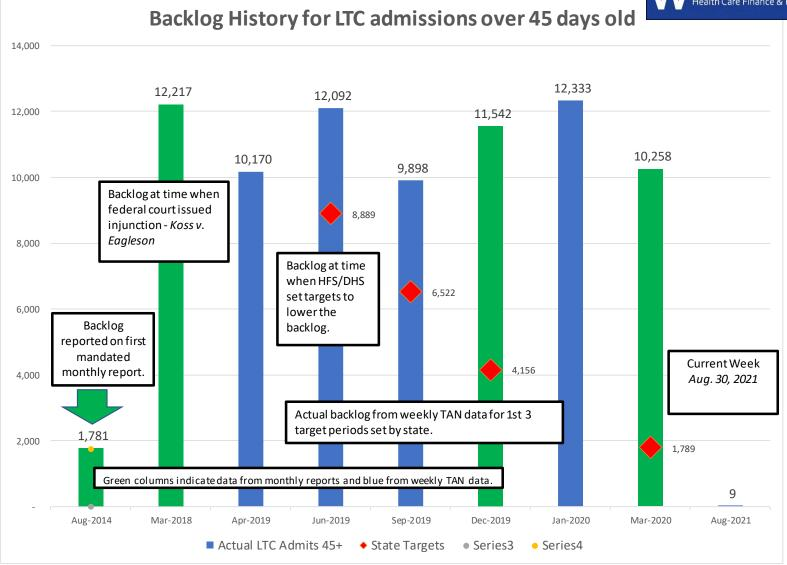


#### Nine pending admissions over 45 days old.

I continue to strongly urged you to read both the HFS and DHS postings on the new policy at these links. Link to Provider Notice & Link to DHS Policy Manual

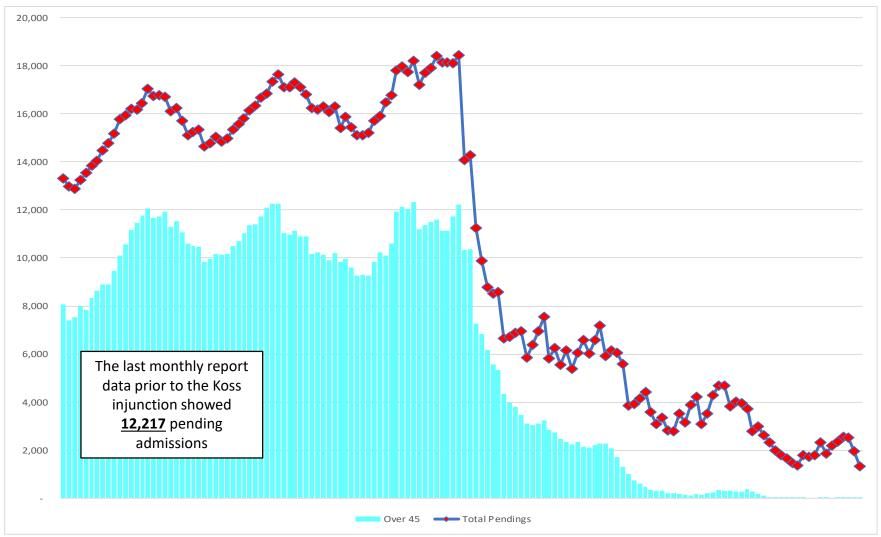
## A Brief Timeline of LTC Pending Admission Backlog





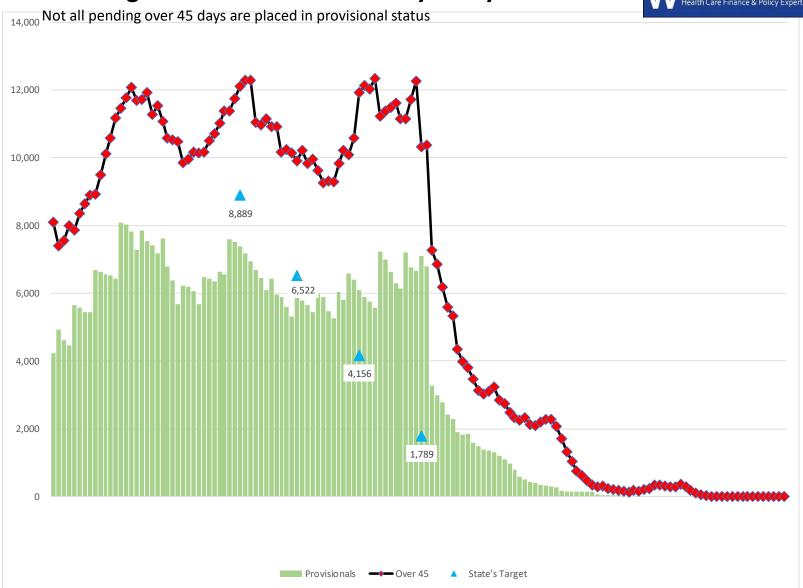
## LTC Pending Admissions – Total & Over 45 days



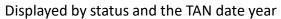


## LTC Pending Admissions – Over 45 days Only





# **Weekly TAN Data Summary**





Data for the w	Status Code	Short Description	2015	2016	2017	2018	2019	2020	2021	Total
No	13	Completed - Update made to Admission / admission approved	882	565	197	198	69	16	24	1,951
No	99	Rejected - System Assigned Due to Entry Errors	15,193	10,537	8,837	12,654	9,125	9,741	7,249	73,336
Yes	00	Pending - Initial Status of the Transaction - Not Reviewed							1,300	1,300
Yes	01	Pending - Penalty Period				2	6		1	9
Yes	02	Pending - Resource Spend Down			2	1	3	1	3	10
Yes	03	Pending - 30 Day Extension Requested							1	1
Yes	04	Pending - No Application or Active Case							24	24
Yes	05	Pending - Decertified Home								-
Yes	06	Pending - Income Spend Down							2	2
Yes	07	Pending - Discrepancy with Discharge Dates from another Facility							4	4
Yes	08	Pending - Hold on New Admissions								-
Yes	09	Pending - VCL Sent Pending Application							8	8
Yes	10	Rejected - Action Previously Taken or Duplicate Request	1,683	774	766	1,277	2,474	2,358	1,207	10,539
Yes	11	Completed - Patient Credit Update INVALID for APPLICATION or ADMISSION	56	14	15	8	17	8	1	119
Yes	12	Rejected - By DHS MFO LTC office	3,286	2,887	2,134	5,485	11,739	9,178	7,879	42,588
Yes	13	Completed - Update made to Admission / admission approved	45,602	46,732	47,709	50,699	48,763	43,935	32,673	316,113
Yes	14	Pending - Referral to OIG	-,	-, -	,	/	-,	-,		-
Yes	15	Pending - Admission Systematically Entered with Provisional Eligibility								-
Yes	16	Rejected - System Assigned by HFS		3	24	715	2,058	39	2	2,841
Yes	17	Completed - Admission Approved - 3654 sent				4	988	6,027	2,443	9,462
Yes	99	Rejected - System Assigned Due to Entry Errors	8,620	7,418	8,050	4,394	124	127	141	28,874
			75,322	68,930	67,734	75,437	75,366	71,430	52,962	487,181

### **Provisional Eligibility & Age of TANs**



										Over 75
		0-45	45-75	76-90	91-180	181 - 365	1 -2	Over 2		Days w/o
	TAN Status Code - Pending	Days	Days	Days	Days	Days	Years	years	Totals	PE
00	Pending - Initial Status - Not Reviewed	1,293	7	-	-	-	-	-	1,300	-
03	Pending - 30 Day Extension Requested	1	-	-	-	-	-	-	1	
04	Pending - No Application or Active Case	22	2	-	-	-	-	-	24	-
05	Pending - Decertified Home	=	-	-	-	-	-	-		
07	Pending - Discrepancy - Discharge Date	4	-	-	-	-	-	-	4	-
08	Pending - Hold on New Admissions	-	-	-	-	-	-	-	-	
09	Pending - VCL Sent Pending Application	8	-	-	-	-	-	-	8	-
14	Pending - Referral to OIG	-	-	-	-	-	-	-	-	-
15	Pending - Provisional Eligibility	-	-	-	-	-	-	-	-	
	Totals	1,328	9	-	-	-	-	-	1,337	-

HFS has been systematically applying the new policy and approving admissions (status 17) over the last several weeks. However, some TANs are unable to be auto processed by the new programing because of errors with the TAN. Below are three of the top reasons why many of the remaining pending admissions cannot auto load.

- <u>Incorrect SSN or Recipient Id</u> SSN and secondarily recipient id are the data key linking applications, eligibility, and admission data. If this is wrong, the TAN must be manually researched.
- Multiple TANs entered for the same admission The auto processing program kicks these TANs out for manually processing. In some cases, HFS is seeing TANs for admissions that are approved and active on the system. Also, multi-site providers who centrally enter data are not using the correct provider id which again requires manual processing.
- <u>Providers not entering discharges onto MEDI</u> This is a significant problem for SLs. New admits cannot load on top of an open ended one. Again, more manual intervention.

#### **Provisional Eligibility & Age of TANs**



Without adjusting for duplicate TANs that are denied, over 80% of the TANs granted provisional eligibility are approved. This number is likely understated because we are now seeing TANs which were rejected now be approved. Rejected TANs do NOT show up in the pending numbers.

Numbers of residents given Provisional Eligibility (PE)	27,027				
Number of residents currently with PE	-				
Number of resident who have moved out of PE	27,027				
Number moved from PE back to pending	-				
Residents with decisions made	27,027				
Completed & Approved	21,963				
Completed & approved awaiting spenddown	7				
Approved %	81%				
Rejected / Denied	5,057				
Some of these are denied because there are duplicates					

Rejected TANs APPROV	VED August 30th Data File
01- Under 45 days	19
02 - 45-90 days	28
03 - 91-180 days	6
04 181- 365 days	5
05 - 1 - 2 years	8
06 - Over 2 years	0
	66

Of the rejected TANs we are now seeing approved, almost half are 1 year or older...